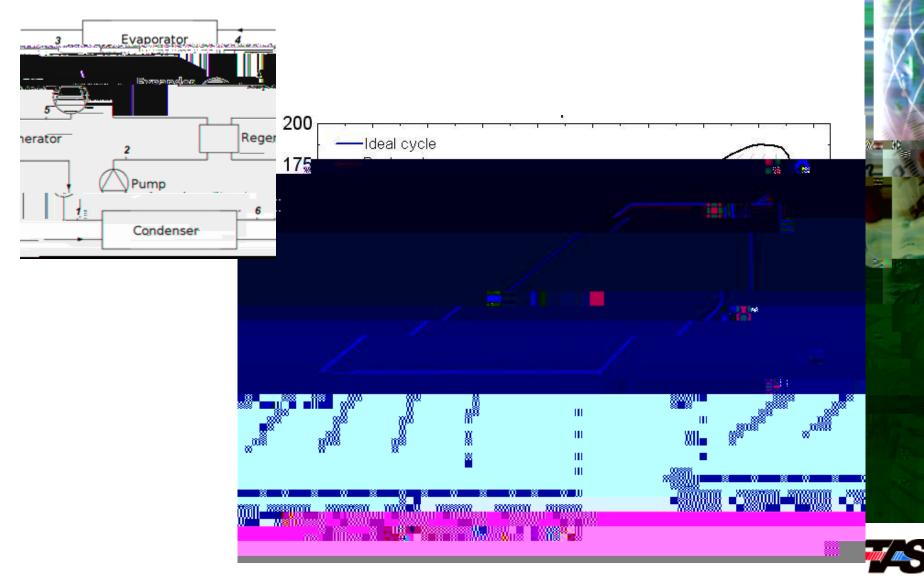
Geothermal Energy Utilization

SMU Conference – Monday, November 3, 2009

PACKAGED ENERGY PLANT SOLUTIONS Developing Real Financeable Projects



Organic Rankine Cycle Basics

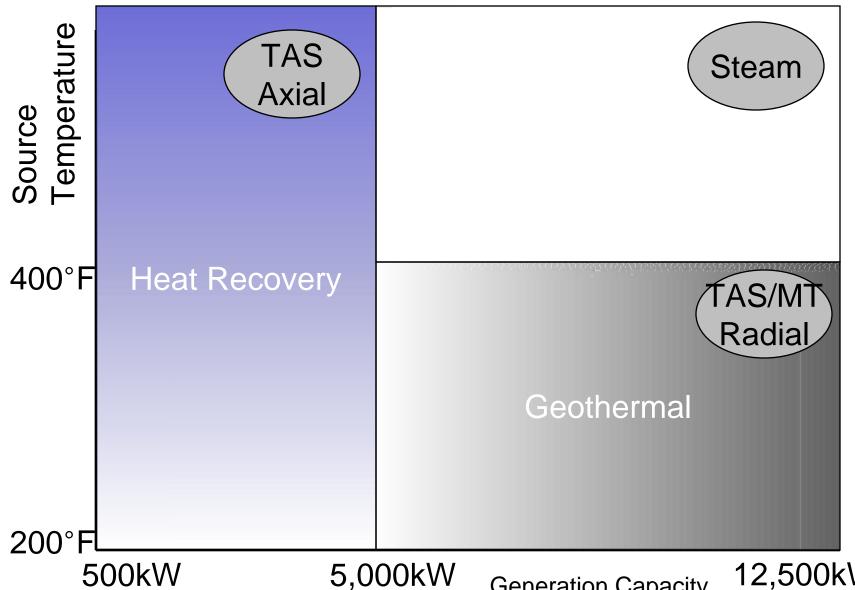


Key Drivers for Any Development

- Normally quantified in NPV, IRR, ROI...
- Does the application make sense...
 - 1.Resource temp (flow, quality, validation)...
 - 2. Ambient temperatures...
 - 3. Water... make-up water?... or Air Cooled...
 - 4.PPA or offset tariff rate...
 - 5. Costs and financial feasibility?????????
 - 6. Where does the \$\$ come from?????????



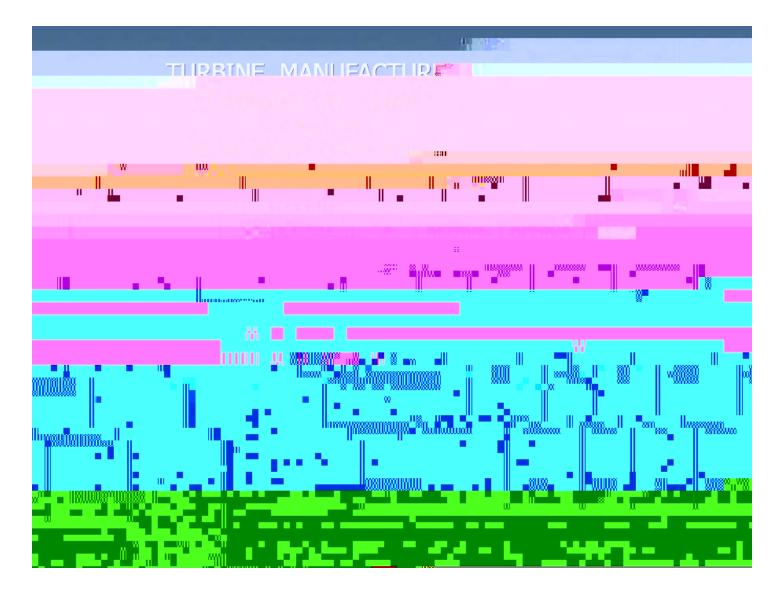
Capacity Flexibility



Generation Capacity

12,500kW₅


Binary Comparison








Staged Deployment





~ 0.5 – 15.0 MW Modular Enhanced Geothermal System


• (2) Piping connections w/ valves



Ranid Deployment

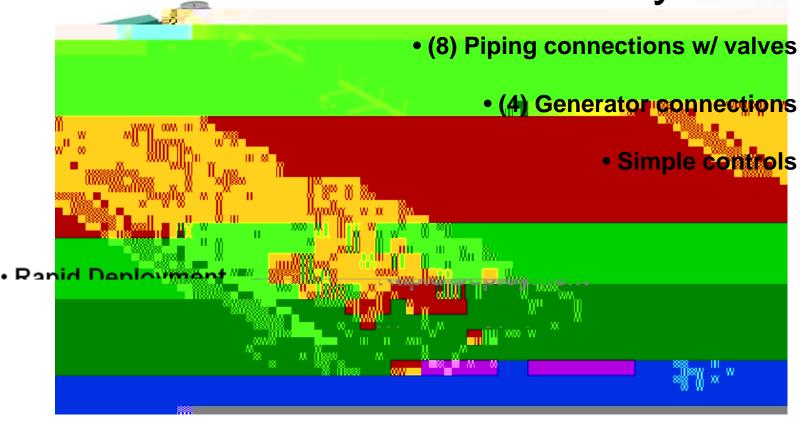


~ 1.0 – 30.0 MW Modular Enhanced Geothermal System






~ 2.0 – 60.0 MW Modular Enhanced Geothermal System





0.5 – 5.0 MW Geothermal EGS






0.5 – 5.0 MW Geothermal EGS

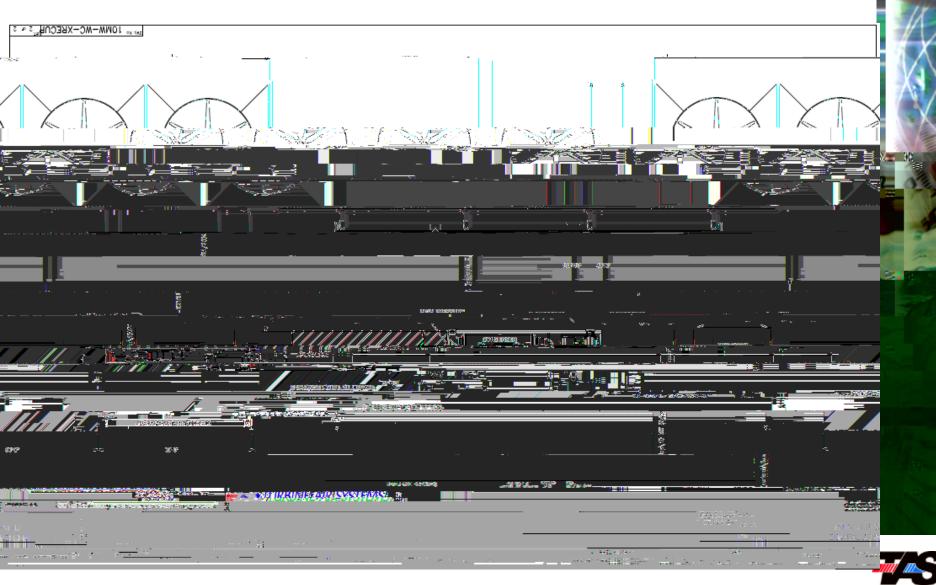





5.0 – 15.0 MW Modular EGS



5.0 - 15.0 MW Modular EGS




WHY Modular EGS...



Easy Transport – Quick Land



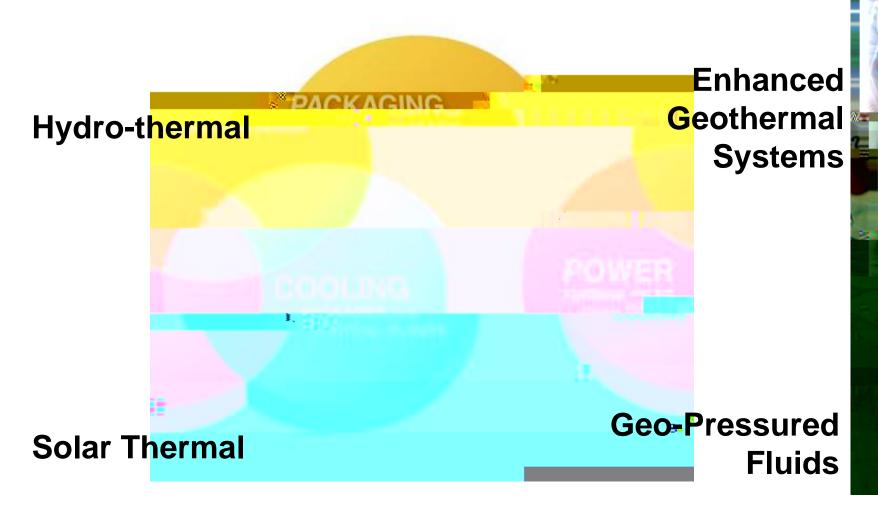
WHY Modular EGS...



Advanced Cycle Design - Efficiency - Temps

This is WHY TAS

Modular





This is WHY TAS

Modular Enhanced Geothermal Systems...

Incremental 1/2 Development **Financial** Time – Early **Efficiency** Revenue **Ultimate** Guaranteed **Financial Efficiency Performance**



Geothermal Energy Utilization

SMU Conference – Monday, November 3, 2009

Thank you.

Halley Dickey - 909.838.6235

<u>HDickey@TAS.com</u>

